Non-uniform interpolatory curve subdivision with edge parameters built-upon compactly supported cardinal splines

Carolina Beccaria, Giulio Casciola, Lucia Romanib

^aDepartment of Mathematics, University of Bologna, P.zza di Porta San Donato 5, 40127 Bologna, Italy ^bDepartment of Mathematics and Applications, University of Milano-Bicocca, Via R. Cozzi 53, 20125 Milano, Italy

Abstract

In this paper we present a family of Non-Uniform Local Interpolatory (NULI) subdivision schemes, derived from compactly supported cardinal splines with non-uniform knots (NULICS). For this spline family, the knot partition is defined by a sequence of break points and by one additional knot, arbitrarily placed along each knot-interval. The resulting refinement algorithms are linear and turn out to contain a set of edge parameters that, when fixed to a value in the range [0,1], allow us to move each auxiliary knot to any position between the break points to simulate the behavior of the NULICS interpolants. Among all the members of this new family of schemes, we will then especially analyze the NULI 4-point refinement. This subdivision scheme has all the fundamental features of the quadratic cardinal spline basis it is originated from, namely compact support, C^1 smoothness, second order polynomials reproduction and approximation order 3. In addition the NULI 4-point subdivision algorithm has the possibility of setting consecutive edge parameters to simulate triple knots - that are not achievable when using the corresponding spline basis - thus allowing for limit curves with crease vertices, without using an ad hoc mask. Numerical examples and comparisons with other methods will be given to the aim of illustrating the performance of the NULI 4-point scheme in the case of highly non-uniform initial data.

Key words: Interpolatory subdivision, Cardinal splines, Non-uniform knots, Centripetal parameterization, Edge parameters

1. Introduction

The natural way to design refinement algorithms is to conceive subdivision as a generalization of splines [1]. In this context, subdivision schemes supporting non-uniform parameterizations represent a fundamental step to make subdivision comparable to the NURBS industrial-standard. For approximating subdivision, this issue has been firstly addressed in [2] and most recently in [3, 4]. In this paper we will focus on interpolatory subdivision.

Interpolatory subdivision often suffers from undesired artifacts, that arise as a consequence of the interpolation process. Usually, these effects are overcome by using Hermite-like subdivision schemes [5, 6] or the so called geometrically controlled schemes [7, 8]. The first require estimating derivatives at the initial points; the second involve non-linear refinement equations. Both these techniques are shape-preserving, as they maintain convexity and monotonicity of the initial data polygon.

Although similar approaches exist in the spline context as well [9, 10], it is also well-known that a properly chosen parameterization helps improving the quality of the interpolant and eliminating unwanted oscillations. In fact, a suitable parameterization does not guarantee shape preservation of the initial data, but it allows us to significantly bound the global and local deviation of the resulting curve from its data polygon [11, 12, 13]. In the context of interpolatory subdivision, refinement algorithms with non-uniform knots were firstly introduced by Daubechies et al. [14]. Dyn

et al. [15] successively proposed to apply iterated centripetal and chordal parameterizations to the scheme of this family derived by up-sampling from the cubic non-uniform Lagrange-like interpolant. Since this approach requires recomputing the underlying parameterization at each subdivision step, the resulting refinement process is non-linear and, by using an ad hoc analysis, the authors prove that it generates C^0 limit curves.

In this paper we will derive non-uniform, local, interpolatory subdivision algorithms by up-sampling from the general order-*n* member of a family of Non-Uniform, Local, Interpolatory, Cardinal Splines (NULICS). For this spline family, the knot partition is defined by a sequence of break points and by one additional knot, arbitrarily placed along each knot-interval. As a result, the refinement rules are naturally designed to handle unequal knot intervals and to include a set of edge parameters that, when fixed to arbitrary values in the range [0,1], allow us to move each auxiliary knot to any position between the break points, thus defining subdivision schemes with a great flexibility of shapes. This additional degree of freedom, in fact, makes it possible to generate limit curves incorporating point tension effects as well as the advantages of dealing with multiple knots.

We then present in more detail the construction of the 4-point subdivision algorithm obtained from the order-3 NULICS and we analyze its main properties. We also illustrate the 6-point scheme derived from the order-4 NULICS. Finally we compare the NULI 4-point scheme with the NULI 6-point scheme as well as with the 4-point schemes by Daubechies et al. [14] and Dyn et al. [15]. Our analysis emphasizes that, for the purpose of applications, the NULI 4-point scheme represents the optimal trade-off between shape quality and computational efficiency. In fact the NULI 4-point scheme generates good quality interpolants by combining a properly chosen parameterization together with the properties of C^1 -smoothness and quadratic precision. At the same time, its refinement equations are given by linear and simple formulas where the coefficients are explicitly computed depending on the edge parameter values, that can be automatically calculated or manually set to achieve a number of special features - like non-symmetric behaviors and C^0 vertices.

The remainder of the paper is organized as follows. In Section 2 we introduce the family of order-*n* non-uniform local interpolatory cardinal splines proposed in [16] by Chui and De Villiers (Section 2.1) and we recall its distinctive features (Section 2.2); successively we discuss the issue of designing refinement equations up-on the selected family members (Section 2.3). In Section 3 we present in detail the NULI 4-point scheme originated from the order-3 NULICS (Sections 3.1 and 3.2) and analyze its main properties concerning support width, smoothness order and polynomial precision (Section 3.3). Section 4 extends the discussion to order-4 NULICS and to the definition of the related NULI 6-point scheme. Finally, in Section 5, we show some significant examples confirming the effectiveness of our interpolatory subdivision algorithms, and especially of the NULI 4-point scheme, when applied to highly non-uniform data. A comparison with the limit curves obtained through the non-linear 4-point schemes in Dyn et al. [15] and Daubechies et al. [14] will also be presented.

2. Towards the definition of NULI subdivision schemes

In this section we briefly introduce the family of order-*n* non-uniform local interpolatory cardinal splines proposed by Chui and De Villiers [16]. This family has the capability of efficiently generating optimal quality interpolants, due to its features of arbitrary knot-spacing, compact support and polynomial precision. However, for any order *n*, the quality of the NULICS interpolant is strictly related to a suitable choice of the parameters that characterize this family member. We will therefore discuss how these parameters need to be initialized in order to generate the order-*n* NULICS that suits our context best. Finally we will address in great generality the issue of designing refinement equations up-on the selected family member.

2.1. A family of Non-Uniform Local Interpolatory Cardinal Splines (NULICS)

Locally-supported fundamental splines leading to highly accurate local interpolation methods were firstly presented by Dahmen et al. [17]. In that seminal paper, the interpolant construction requires the solution of small linear systems with size depending on the spline degree, but not on the number of interpolation points. An explicit representation for these splines appeared only in 1990 [18]. However, this proposal was limited to the case of uniform knots. Six years later the explicit formulation of the coefficients of locally-supported interpolatory cardinal splines with arbitrary knots was provided [16].

We will now start by briefly summarizing these results, as they will be taken as a starting point for the theory developed in the remainder of the paper.

Given an ordered sequence of real values $X := \{x_i\}_{i \in \mathbb{Z}}$ with ... $< x_i < x_{i+1} < ...$, define the knot-sequence $\mathcal{T} := \{t_i\}_{i \in \mathbb{Z}}$ with ... $< t_i < t_{i+1} < ...$, such that $t_{2i} := x_i$ and $t_{2i+1} - t_{2i-1} > 0$.

In [16] the problem of interpolation from a space of spline functions with sample points at X is addressed by the definition of a sequence of order $n \ge 3$ functions $v_{\rho,\mu,i}$, $i \in \mathbb{Z}$, which, for positive integers ρ and μ satisfying $1 \le \rho \le n$, $1 \le \mu \le \max\{n + \rho - 3, \lfloor \frac{3n}{2} \rfloor + \rho - 5\}$, has the interpolation property

$$v_{\rho,\mu,i}(x_j) = \delta_{i,j} \quad i, j \in \mathbb{Z},\tag{1}$$

compact support

$$supp \ v_{\rho,\mu,i} \subseteq \begin{cases} [x_{i-\mu}, x_{i-\mu+\rho+1}] & \text{for } n = 3, \\ [x_{i-\mu}, x_{i-\mu+\lfloor 3n/2\rfloor + \rho - 4}] & \text{for } n \ge 4 \end{cases}$$
 (2)

and generates a space $S_{n,\mathcal{T}}$ of order-n spline functions with knot-partition \mathcal{T} . The problem of suitably defining the knot partition as well as the influence of the free parameters μ and ρ in determining the shape of the basis will be addressed in detail in Section 2.2. If all knots are simple, the functions in $S_{n,\mathcal{T}}$ are in $C^{n-2}(\mathbb{R})$. Hereinafter we will refer to this basis via the term NULICS (Non-Uniform Local Interpolatory Cardinal Spline).

The NULICS basis defines an interpolation operator

$$(V_{\rho,\mu}f)(x) = \sum_{i \in \mathbb{Z}} f(x_i) \ v_{\rho,\mu,i}(x), \qquad f \in C(\mathbb{R}),$$

reproducing polynomials up to the order ρ , namely such that

$$V_{\rho,\mu} \varphi = \varphi, \quad \forall \varphi \in \Pi_{\rho-1}.$$
 (3)

In the following, the symbol $N_{n,i}(x)$ will denote the polynomial B-spline of order n with knot-partition \mathcal{T} and support $[t_i, t_{i+n}]$. For any order $n \ge 3$, define

$$u_{\rho,2\mu,i} = \sum_{i=-2\mu}^{-2\mu+2\rho-1} a_{i,j} N_{n,2i+j}$$
 (4)

where the B-spline coefficients $a_{i,j}$ are uniquely determined by the polynomial reproduction condition (3) through the formula

$$a_{i,j} = \frac{1}{(n-1)!} \frac{\sum_{k=0}^{\rho-1} (-1)^k \, \phi_{i+j,j}^{(k)}(0) \, \psi_{2i+j}^{(n-1-k)}(0)}{\phi_{i+j,j}(x_i)}.$$
 (5)

In equation (5), the symbols $\psi_i(x)$ and $\phi_{i,j}(x)$ denote the basic polynomials

$$\psi_i(x) := \prod_{q=1}^{n-1} (x - t_{i+q})$$

and

$$\phi_{i,j}(x) := \prod_{j \neq q = -\mu}^{-\mu + \rho - 1} (x - x_{i-q}),$$

and the generic upper index $^{(m)}$ indicates their m-th order derivative.

Exploiting Theorem 2.3 in [16], in case n=3, the compactly-supported cardinal function $v_{\rho,\mu,i}$ can be expressed in terms of the order-3 polynomial B-splines via the relation $v_{\rho,\mu,i} = u_{\rho,2\mu,i}$.

For $n \ge 4$, the sequence $v_{\rho,\mu,i}$ is instead defined by the formula

$$v_{\rho,\mu,i} = \ell_{n,\tau_{n,\mu},i} + u_{\rho,2\sigma_{n,\mu},i} - \sum_{k=1}^{\lfloor n/2 \rfloor + \rho - 1} u_{\rho,2\sigma_{n,\mu},i}(x_{i-\sigma_{n,\mu}+k}) \ \ell_{n,\tau_{n,\mu},i-\sigma_{n,\mu}+k}$$
 (6)

where

$$\tau_{n,\mu} := \min\{\mu, n-3\},\$$

$$\sigma_{n,\mu} := \mu - \tau_{n,\mu} + 1,$$

and

$$\ell_{n,\nu,i}(x) = \frac{\det\left(\tilde{A}_{n,\nu,i}(x)\right)}{\det(A_{n,\nu,i})}, \quad i \in \mathbb{Z}, \quad 1 \le \nu \le n-3.$$
 (7)

The matrices $A_{n,v,i}$ and $\tilde{A}_{n,v,i}(x)$ in (7) are given in terms of the B-spline sequence $N_{n,i}$ and the knots x_i by

$$A_{n,\nu,i} := \left[\begin{array}{cccc} N_{n,2i-2\nu}, & \cdots, & N_{n,2i-2\nu+n-4} \\ x_{i-\nu+1}, & \cdots, & x_{i-\nu+n-3} \end{array} \right]$$

and

$$\tilde{A}_{n,\nu,i}(x) := \left[\begin{array}{c} N_{n,2i-2\nu}, \cdots, N_{n,2i-2\nu+n-4} \\ x_{i-\nu+1}, \cdots, x_{i-1}, x, x_{i+1}, \cdots, x_{i-\nu+n-3} \end{array} \right].$$

Remark 1. For simplicity of notation, in the above discussion we have assumed the short symbols $N_{n,i}$, $v_{\rho,\mu,i}$, $u_{\rho,2\mu,i}$, $a_{i,j}$, ψ_i , $\phi_{i,j}$, $\ell_{n,\nu,i}$ in place of the corresponding extended indexing $N_{n,\mathcal{T},i}$, $v_{\rho,\mu,n,\mathcal{T},i}$, $u_{\rho,2\mu,n,\mathcal{T},i}$, $a_{\rho,2\mu,n,\mathcal{T},i,j}$, $\psi_{n,\mathcal{T},i}$, $\phi_{\rho,2\mu,\chi,i,j}$, $\ell_{n,\nu,\mathcal{T},\chi,i}$ that highlights the dependence on all the involved parameters.

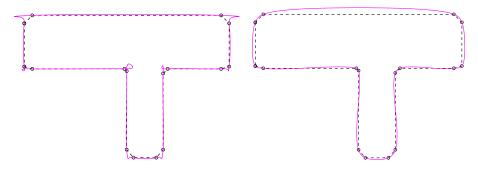


Figure 1: Order-3 NULICS interpolants of highly non-uniform data with parameters $\rho = 3$, $\mu = 2$ and uniform (left) / centripetal (right) parameterizations.

2.2. The free parameters characterizing the family members

Given a set of 2D points $P^0 = \{p_i^0\}_{i \in \mathbb{Z}}$, the NULICS basis $v_{\rho,\mu,i}(x)$ defines an interpolant of the form

$$\mathcal{P}^0(x) = \sum_{i \in \mathbb{Z}} p_i^0 \ v_{\rho,\mu,i}(x). \tag{8}$$

Since the NULICS basis is built upon non-uniform knots, the parameterization $X = \{x_i\}_{i \in \mathbb{Z}}$ associated with the points P^0 , weighs strongly on the quality of $\mathcal{P}^0(x)$. In the general context of spline interpolation, the influence of the parameterization on the quality of the interpolant, as well as the issue of determining the best parameterization for any given set of data, has been widely analyzed [11, 12, 13]. These results suggest that, computing the knot-partition according to the centripetal parameterization

$$x_{i} = x_{i-1} + \|p_{i}^{0} - p_{i-1}^{0}\|_{2}^{\frac{1}{2}},$$
(9)

reduces the global and local deviation of the interpolating spline from its data polygon and generates a curve that well approximates the behavior of the sample points (see Fig. 1). For these reasons in the following we will always assume X computed as in (9).

As discussed in the previous section, the order-n NULICS basis is also featured by the properties of C^{n-2} continuity (whenever the knots are simple), order $\rho \le n$ polynomials reproduction (starting from any sequence of non-equispaced samples) and compact support measured by formula (2). As a consequence, for any given order n, also the ρ and μ values need to be set so as to optimize the quality of the interpolant.

Obviously, symmetry of the basis function is fundamental to generate curves that preserve symmetries of the data polygon. Therefore the μ value has to be chosen so that the support of the NULICS basis becomes symmetric with respect to its central knot x_i . From (2) this corresponds to

$$\mu = \begin{cases} \frac{\rho+1}{2} & \text{if} \quad n=3, \\ \frac{\lfloor 3n/2\rfloor + \rho - 4}{2} & \text{if} \quad n \ge 4. \end{cases}$$
 (10)

In this way the NULICS basis has the symmetric support $[x_{i-\mu}, x_{i+\mu}]$ and we avoid the undesired behaviours in Figure 2.

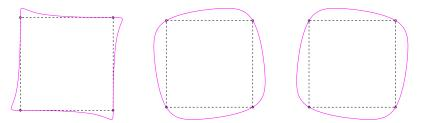


Figure 2: Examples of different choices of the parameters ρ and μ for order-4 NULICS interpolants with centripetal knots: $\rho = 1$, $\mu = 2$ (left); $\rho = 3$, $\mu = 2$ (center); $\rho = 3$, $\mu = 3$ (right).

To properly decide for the value of ρ , we finally recall that the NULICS basis has approximation order $\rho + 1$ [17]. As a consequence, besides the choice of the parameterization, the order ρ of polynomial reproduction strongly influences the overall quality of the final curve as well. To illustrate this idea, Figure 3 highlights how the centripetal parameterization by itself is not sufficient to guarantee a good result in terms of shape quality. It is therefore convenient to set ρ at the maximum admissible value. For n = 3, this is simply achieved by choosing $\rho = 3$. Conversely, for any $n \ge 4$, the symmetry conditions (10) together with the requirement $\mu \in \mathbb{Z}$ do not always allow to set $\rho = n$. Hence we will choose

$$\rho = \begin{cases}
 n & \text{if } \frac{\lfloor 3n/2 \rfloor + n - 4}{2} \in \mathbb{Z}, \\
 n - 1 & \text{otherwise.}
\end{cases}$$
(11)

Based on this discussion, in the remainder of the paper we will always define the knot-partition X according to the centripetal parameterization (9) and, for any given order n, we will always assume the parameters μ and ρ to be set as in equations (10) and (11). Notice however that, although the initial parameterization is fixed, we still have one degree of freedom per each edge $\overline{p_i^0 p_{i+1}^0}$, which is given by the possibility of arbitrarily placing the additional knot t_{2i+1} inside the span $[x_i, x_{i+1}]$ (provided that $t_{2i+1} - t_{2i-1} > 0$, $\forall i$). Different choices of t_{2i+1} give rise to different shapes, as illustrated in Figure 4. In the following sections, whenever not specified, we will assume the knot parameter t_{2i+1} to be placed at the midpoint of the span $[x_i, x_{i+1}]$.

2.3. The design of non-uniform local interpolatory (NULI) refinement equations

The original idea of designing an interpolating subdivision process by up-sampling from an analytic interpolant defined on an irregular grid was presented by Daubechies et al. [14]. The refinement procedure consists in keeping points corresponding to the even grid values and inserting a new point in correspondence to odd grid values. Let $P^0 = \{p_i^0\}_{i \in \mathbb{Z}}$ be the initial set of points and X the associated non-uniform parameterization in (9). Let also $\Lambda = \{\lambda_i\}_{i \in \mathbb{Z}}$ be an initial set of parameters such that $\lambda_i \in [0, 1]$ is associated with the i-th edge.

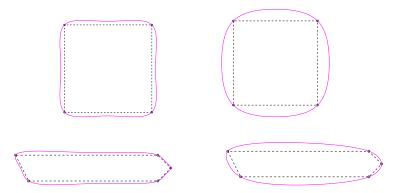


Figure 3: Examples of different choices of the parameters ρ and μ for order-4 NULICS interpolants with centripetal knots: $\rho = 2$, $\mu = 2$ (left); $\rho = 4$, $\mu = 3$ (right).

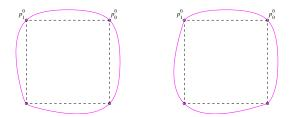


Figure 4: Order-3 NULICS interpolants with $\rho = 3$, $\mu = 2$, centripetal parameterization and knot partition $\mathcal{T} = \{0, 0.125, 0.25, 0.475, 0.5, 0.525, 0.75, 0.875, 1\}$ (left), $\mathcal{T} = \{0, 0.125, 0.25, 0.25, 0.75, 0.875, 1\}$ (right).

The knot-partition $\mathcal{T} = \{t_i\}_{i \in \mathbb{Z}}$ is defined by

$$t_{2i} := x_i, \quad t_{2i+1} := x_i + \lambda_i (x_{i+1} - x_i).$$
 (12)

Recalling that, by definition of \mathcal{T} , it must hold $t_{2i+1} - t_{2i-1} > 0$ (Section 2.1), we do not allow the edge parameters related to two subsequent edges to assume contemporaneously the values $\lambda_{i-1} = 1$ and $\lambda_i = 0$.

Suppose now that the initial sequence X is iteratively refined by inserting a new knot in correspondence to the midpoint of each parameter interval, and let X^k be the k-times refined knot-partition. In analogy with this notation, T^k is computed from X^k through equation (12). We will also denote by Λ^k the set of edge parameters after k iterations. At the k-th iteration, the NULICS basis determines an interpolant to the data P^k of the form

$$\mathcal{P}^k(x) = \sum_{i \in \mathbb{Z}} p_i^k \ v_{\rho,\mu,i}(x). \tag{13}$$

The refinement rules of the NULI scheme are then defined by

$$p_{2i}^{k+1} = p_i^k$$

$$p_{2i+1}^{k+1} = \mathcal{P}^k \left(x_{2i+1}^{k+1} \right).$$
(14)

Remark 2. The NULI subdivision scheme generates limit curves that, with respect to the order-n NULICS interpolant, represent a tighter fitting of the given data. In fact, the subdivision scheme defines a sequence of refined polylines where the newly inserted vertices belong to the NULICS interpolants of denser and denser nested sets of points, that naturally represent a closer approximation of the underlying data polygons.

Denote now by d_i the length of the knot-interval $[x_i, x_{i+1}]$, namely

$$d_i = x_{i+1} - x_i. (15)$$

The refinement of the underlying knot-partition implies that, at each successive iteration, the knot-intervals are updated according to the formula

$$d_{2i}^{k+1} = d_{2i+1}^{k+1} = \frac{d_i^k}{2}$$
, where $k \ge 0$ and $d_i^0 := d_i$. (16)

At the same time, at the k-th iteration, the edge parameters Λ^k are computed from Λ^0 according to any suitable method. One of the possible strategies will be discussed in Section 3.

We can now formulate the NULICS basis with knots \mathcal{T}^k in terms of the knot-intervals d_i^k and of the edge parameters λ_i^k . Since the NULICS basis is invariant under linear transformation of the knot-vector, the NULICS interpolant depends only on the local configuration of the knot-intervals. Thus, by combining the second row of (14) with the definition of \mathcal{P}^k in (13), the newly inserted point can be expressed as

$$p_{2i+1}^{k+1} = \sum_{h=0}^{2\mu-1} c_h(d_{i-\mu+1}^k, ..., d_{i+\mu-1}^k, \lambda_{i-\mu+2}^k, ..., \lambda_{i+\mu-2}^k) p_i^k,$$
(17)

where the coefficients c_h , $h=0,...,2\mu-1$ are given by the values of the NULICS basis functions at the knot x_{2i+1}^{k+1} . The notation $c_h(d_{i-\mu+1}^k,...,d_{i+\mu-1}^k,\lambda_{i-\mu+2}^k,...,\lambda_{i+\mu-2}^k)$ underlines the natural consequence that the refinement coefficients are functions of the knot intervals $d_{i-\mu+1}^k$, ..., $d_{i+\mu-1}^k$ and of the edge parameters $\lambda_{i-\mu+2}^k$, ..., $\lambda_{i+\mu-2}^k$. It is also easy to understand that, at each iteration, we will have exactly 2μ non-vanishing refinement coefficients. In fact, in our setting, the order-n NULICS has symmetric support width 2μ and, for any $k \ge 0$, there are exactly 2μ non-vanishing NULICS basis functions on the interval $[x_i^k, x_{i+1}^k]$.

In the following sections we will see that this general method allows us to explicitly derive the set of refinement coefficients that defines a 2μ -point subdivision scheme.

By definition, for each order n, the resulting subdivision schemes reproduce polynomials up to the order ρ . Thus, recalling the discussion in Section 2.2, these subdivision schemes reproduce polynomials up to the order n or n-1. The knot-intervals configuration for the k-th and (k+1)-th subdivision steps is shown in Figure 5. Observe that, after a few refinements, the scheme tends to become uniform everywhere except that in the neighborhood of the initial points. This gives rise to a *piecewise-uniform* subdivision scheme [19, 20].

Remark 3. In the proposed strategy, the non-uniform parameters do not need to be recomputed at each refinement step, since they are simply updated through relations (16). However, this is not the only possible approach. Another option is to iteratively recompute the parameterization at each refinement step, as proposed in [15]. While the former method allows us to keep the scheme linear, the latter gives rise to a non-linear refinement process. Our numerical testing showed that the two methods produce similar results, thus there is no significant advantage in using the non-linear approach.

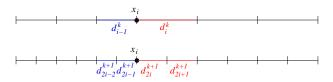


Figure 5: Knot-intervals configuration in the neighborhood of the initial knot x_i after k and k+1 iterations of the NULI subdivision scheme.

Although the above approach holds for each order $n \ge 3$, in practice, only 4 or 6-point refinements are usually considered well-suited for applications. In our setting, these schemes are originated by the order-3 and 4 NULICS basis respectively. Hence, in the following, we will analyze these two cases in more detail.

3. NULI 4-point subdivision built-upon order-3 NULICS

In this section we present the NULI 4-point scheme originated from the order-3 NULICS. As a fundamental step towards the definition of this subdivision scheme, we start out by deriving an explicit representation of the class of order-3 non-uniform local interpolatory cardinal splines. We then provide the related refinement algorithm and analyze its main properties concerning support width, smoothness order and polynomial precision.

3.1. An explicit representation of the order-3 NULICS basis

Recalling the general parameters setting strategy discussed in Section 2.2, we will consider the NULICS basis $v_{3,2,i}(x)$ (i.e. with n=3, $\rho=3$ and $\mu=2$), with knot partition (12). From relation (2), $supp\ v_{3,2,i}(x)\subseteq [x_{i-2},\ x_{i+2}]$ and in this span we have the related knot-intervals $d_j=x_{j+1}-x_j$ and the corresponding edge parameters $\lambda_j,\ j=i-2,...,i+1$. Formula (4) provides the expression of the NULICS basis $v_{3,2,i}(x)$ centered at x_i and satisfying the interpolatory condition (1), i.e.

$$v_{3,2,i}(x) = \sum_{i=-4}^{1} a_{i,j} N_{3,2i+j}(x).$$
 (18)

As discussed in Section 2.3, without loss of generality we can now assume $x_i = 0$. In this way the coefficients $a_{i,j}$ are given by

$$a_{i,-4} = \frac{(d_{i-2})^2 (\lambda_{i-2} - 1)}{2 d_{i-1} (d_{i-2} + d_{i-1})} \qquad a_{i,-3} = \frac{d_{i-2} \lambda_{i-1}}{2 (d_{i-2} + d_{i-1})} \qquad a_{i,-2} = \frac{2d_i + (\lambda_{i-1} - 1)(d_i - d_{i-1})}{2 d_i}$$

$$a_{i,-1} = \frac{2d_{i-1} - \lambda_i (d_{i-1} - d_i)}{2 d_{i-1}} \qquad a_{i,0} = -\frac{d_{i+1} (\lambda_i - 1)}{2 (d_i + d_{i+1})} \qquad a_{i,1} = -\frac{(d_{i+1})^2 \lambda_{i+1}}{2 d_i (d_i + d_{i+1})}.$$

More precisely, the order-3 basis function $v_{3,2,i}(x)$ in (18), is made of the 8 quadratic polynomial pieces $v_{3,2,i}^h(x)$, h = 1, ..., 8, that reparameterized in the interval $[0, d_i]$, are described by the following equations:

$$v_{3,2,i}^{1}(x) = \frac{(1+\lambda_{i})x - 2d_{i}\lambda_{i}}{2\lambda_{i}d_{i-1}(d_{i-1}+d_{i})}x$$

$$v_{3,2,i}^{3}(x) = 1 + \left(\frac{1}{d_{i-1}} - \frac{1}{d_{i}}\right)x - \frac{(d_{i-1}+d_{i}+d_{i+1}+(d_{i}+d_{i+1}-d_{i-1})\lambda_{i})}{2\lambda_{i}d_{i-1}d_{i}(d_{i}+d_{i+1})}x^{2}$$

$$v_{3,2,i}^{5}(x) = \frac{(d_{i-1}+d_{i})(1-\lambda_{i})x + d_{i+1}(2d_{i-1}\lambda_{i}+(1+\lambda_{i})x)}{2\lambda_{i}d_{i}d_{i+1}(d_{i-1}+d_{i})}x$$

$$v_{3,2,i}^{7}(x) = \frac{(\lambda_{i}-1)}{2\lambda_{i}d_{i+1}(d_{i}+d_{i+1})}x^{2}$$
(19)

for $x \in [0, \lambda_i d_i]$ (see equation (12)) and

$$v_{3,2,i}^{2}(x) = -\frac{\lambda_{i}}{2(1-\lambda_{i})d_{i-1}(d_{i-1}+d_{i})}(d_{i}-x)^{2}$$

$$v_{3,2,i}^{4}(x) = \frac{(d_{i+1}+d_{i})\lambda_{i}(d_{i}-x)+d_{i-1}(2d_{i+1}(1-\lambda_{i})+(2-\lambda_{i})(d_{i}-x))}{2(1-\lambda_{i})d_{i}d_{i-1}(d_{i+1}+d_{i})}(d_{i}-x)$$

$$v_{3,2,i}^{6}(x) = 1 + \left(\frac{1}{d_{i+1}} - \frac{1}{d_{i}}\right)(d_{i}-x) - \frac{(d_{i+1}+d_{i}+d_{i-1}+(d_{i}+d_{i-1}-d_{i+1})(1-\lambda_{i}))}{2(1-\lambda_{i})d_{i+1}d_{i}(d_{i}+d_{i-1})}(d_{i}-x)^{2}$$

$$v_{3,2,i}^{8}(x) = \frac{(2-\lambda_{i})(d_{i}-x)-2d_{i}(1-\lambda_{i})}{2(1-\lambda_{i})d_{i+1}(d_{i+1}+d_{i})}(d_{i}-x)$$

$$(20)$$

for $x \in [\lambda_i d_i, d_i]$.

A plot of these quadratic polynomial pieces is represented in Figure 6 for both the uniform and non-uniform cases, assuming $\lambda_i = \frac{1}{2}$, $\forall i$.

Remark 4. Notice that the representation of $v_{3,2,i}^2$, $v_{3,2,i}^4$, $v_{3,2,i}^6$, $v_{3,2,i}^8$ in (20) can be obtained by applying to $v_{3,2,i}^7$, $v_{3,2,i}^5$, $v_{3,2,i}^1$ in (19) the transformation

$$x \to d_i - x, \quad \lambda_i \to 1 - \lambda_i, \quad d_{i-1} \to d_{i+1}, \quad d_{i+1} \to d_{i-1}.$$
 (21)

Relations (19) and (20) allow us to easily evaluate the NULICS basis at any arbitrary point x, provided that the knot-intervals d_{i-1} , d_i , d_{i+1} and the edge parameter λ_i are given. This is a key ingredient in the definition of the interpolating scheme proposed in the following section.

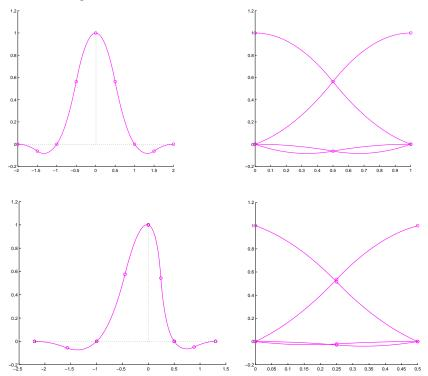


Figure 6: First row: the 8 polynomial pieces of the order-3 NULICS basis function with uniform knots $\{x_{i-2}, x_{i-1}, x_i, x_{i+1}, x_{i+2}\} = \{-2, -1, 0, 1, 2\}$. Second row: the 8 polynomial pieces of the order-3 NULICS basis function with non-uniform knots $\{x_{i-2}, x_{i-1}, x_i, x_{i+1}, x_{i+2}\} = \{-2.2, -1, 0, 0.5, 1.3\}$ (left) and the 8 pieces of the same basis function in the interval [0, 0.5] (right).

3.2. The NULI 4-point refinement algorithm

Let us denote by $P^0 = \{p_i^0\}_{i \in \mathbb{Z}}$ the initial polyline, by $\Lambda^0 = \{\lambda_i^0\}_{i \in \mathbb{Z}}$ the edge parameters and by $\mathcal{X} = \{x_i\}_{i \in \mathbb{Z}}$ the associated knots in (9). Exploiting formula (15) for all i, we work out the initial knot-intervals d_i^0 .

At each subdivision level k we also need a set of edge parameters Λ^k . In principle these parameters can be chosen arbitrarily, i.e. either manually specified at each refinement step or automatically computed starting from the initial set Λ^0 by any iterative updating strategy.

However, as previously discussed, these parameters derive by construction from the structure of the NULICS basis, which includes one auxiliary knot per each knot-interval. In particular, the parameter λ_i moves the auxiliary knot t_{2i+1} between the two endpoints of the interval x_i, x_{i+1} , defining a double knot for the limit values $\lambda_i = 0, 1$ (see equation (12)). Thus the strategy that we will use in the following aims at obtaining a limit curve that simulates the shape of the NULICS interpolant of the initial data, with edge parameters Λ^0 . At subdivision level k = 0 the edge parameter λ_i^0 is assigned to the edge $\overline{p_i^0} \ \overline{p_{i+1}^0}$. Moreover, if $\lambda_i^0 \neq \frac{1}{2}$, either one or both endpoints of such edge are tagged. At the successive step (k = 1), the edge $\overline{p_i^0} \ \overline{p_{i+1}^0}$ is split into the two edges $\overline{p_{2i}^1} \ \overline{p_{2i+1}^1}$ and $\overline{p_{2i+1}^1} \ \overline{p_{2i+2}^1}$. Each of these new edges inherit the edge parameter value λ_i^0 if one of its vertices is tagged, otherwise the edge parameter is set to the value $\frac{1}{2}$ (Fig. 7). This edge parameters updating method generates a linear subdivision process.

At the general refinement level k, we will thus have the four points p_{i-1}^k , p_i^k , p_{i+1}^k , p_{i+2}^k , the corresponding knot-intervals d_{i-1}^k , d_i^k , d_{i+1}^k , computed according to (16), and the edge parameters λ_{i-1}^k , λ_i^k , λ_{i+1}^k derived following the above method

According to (12), the interval d_i^k is split into two sub-intervals, one to the left and one to the right of the additional

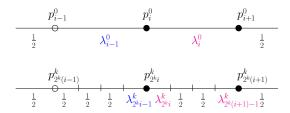


Figure 7: Initial edge parameters and their configuration at the *k*-refinement step where $\lambda_{2^k i-1}^k = \lambda_{i-1}^0$ and $\lambda_{2^k i}^k = \lambda_{2^k (i+1)-1}^k = \lambda_i^0$. Filled circles correspond to initially tagged vertices.

knot. Thus, if $\lambda_i^k \in [0, \frac{1}{2}]$, we substitute the value $x = d_i^k/2$ into equations (20), while if $\lambda_i^k \in [\frac{1}{2}, 1]$ we substitute it into (19). In this way, for all $k \ge 0$, we get the coefficients $c_h := c_h(d_{i-1}^k, d_i^k, d_{i+1}^k, \lambda_i^k)$, h = 0, ..., 3 where

$$c_{0} = \frac{\lambda_{i}^{k}(d_{i}^{k})^{2}}{8(\lambda_{i}^{k}-1)d_{i-1}^{k}(d_{i-1}^{k}+d_{i}^{k})}$$

$$c_{1} = \frac{\lambda_{i}^{k}[-d_{i}^{k}d_{i+1}^{k}+d_{i}^{k}d_{i-1}^{k}+4d_{i+1}^{k}d_{i-1}^{k}-(d_{i}^{k})^{2}]-2d_{i-1}^{k}(d_{i}^{k}+2d_{i+1}^{k})}{8(\lambda_{i}^{k}-1)d_{i-1}^{k}(d_{i}^{k}+d_{i+1}^{k})}$$

$$c_{2} = \frac{\lambda_{i}^{k}[3(d_{i}^{k})^{2}+5d_{i}^{k}d_{i+1}^{k}+3d_{i}^{k}d_{i-1}^{k}+4d_{i+1}^{k}d_{i-1}^{k}]-2(d_{i-1}^{k}+d_{i}^{k})(d_{i}^{k}+2d_{i+1}^{k})}{8(\lambda_{i}^{k}-1)d_{i+1}^{k}(d_{i-1}^{k}+d_{i}^{k})}$$

$$c_{3} = \frac{(2-3\lambda_{i}^{k})(d_{i}^{k})^{2}}{8(\lambda_{i}^{k}-1)d_{i+1}^{k}(d_{i}^{k}+d_{i+1}^{k})}$$

$$(22)$$

if $\lambda_i^k \in [0, \frac{1}{2}]$ and

$$c_{0} = \frac{(1 - 3\lambda_{i}^{k})(d_{i}^{k})^{2}}{8\lambda_{i}^{k}d_{i-1}^{k}(d_{i}^{k} + d_{i-1}^{k})}$$

$$c_{1} = \frac{(\lambda_{i}^{k} - 1)[3(d_{i}^{k})^{2} + 5d_{i}^{k}d_{i-1}^{k} + 3d_{i}^{k}d_{i+1}^{k} + 4d_{i-1}^{k}d_{i+1}^{k}] + 2(d_{i+1}^{k} + d_{i}^{k})(d_{i}^{k} + 2d_{i-1}^{k})}{8\lambda_{i}^{k}d_{i-1}^{k}(d_{i+1}^{k} + d_{i}^{k})}$$

$$c_{2} = \frac{(\lambda_{i}^{k} - 1)[-d_{i}^{k}d_{i-1}^{k} + d_{i}^{k}d_{i+1}^{k} + 4d_{i-1}^{k}d_{i+1}^{k} - (d_{i}^{k})^{2}] + 2d_{i+1}^{k}(d_{i}^{k} + 2d_{i-1}^{k})}{8\lambda_{i}^{k}d_{i+1}^{k}(d_{i}^{k} + d_{i-1}^{k})}$$

$$c_{3} = \frac{(\lambda_{i}^{k} - 1)(d_{i}^{k})^{2}}{8\lambda_{i}^{k}d_{i-1}^{k}(d_{i}^{k} + d_{i-1}^{k})}$$

$$(23)$$

if $\lambda_i^k \in [\frac{1}{2}, 1]$.

Notice that the set of coefficients c_0 , c_1 , c_2 , c_3 in (23) can be also obtained by applying the transformation (21) to the coefficients c_3 , c_2 , c_1 , c_0 in (22).

The corresponding refinement process is summarized by the following algorithm.

Algorithm 1:

Given an initial polyline $P^0 = \{p_i^0\}_{i \in \mathbb{Z}}$:

- 1. compute the initial knot-intervals d_i^0 as follows:
 - 1.1 compute the knot sequence *X* according to (9), thus $x_i = x_{i-1} + ||p_i^0 p_{i-1}^0||_{\frac{1}{2}}^{\frac{1}{2}}$;
 - 1.2 define the initial knot-intervals d_i^0 through (15), namely $d_i^0 = x_{i+1} x_i$;
- 2. assign to each initial edge a parameter $\lambda_i^0 \in [0, 1]$;

- 3. \forall *k* ≥ 0:
 - 3.1 for each edge $\overline{p_i^k p_{i+1}^k}$
 - 3.1.1 if $\lambda_i^k \in [0, 1/2]$ compute the coefficients c_h , h = 0, ..., 3 from (22);
 - 3.1.2 else if $\lambda_i^k \in [1/2, 1]$ compute the coefficients c_h , h = 0, ..., 3 from (23);
 - 3.2 refine the polyline as

$$\begin{array}{rcl}
p_{2i}^{k+1} & = & p_i^k \\
p_{2i+1}^{k+1} & = & c_0 \ p_{i-1}^k + c_1 \ p_i^k + c_2 \ p_{i+1}^k + c_3 \ p_{i+2}^k;
\end{array} (24)$$

3.3 update the knot-intervals through

$$d_{2i}^{k+1} = d_{2i+1}^{k+1} = \frac{d_i^k}{2};$$

3.4 update the edge parameters λ_i^k following the method discussed at the beginning of this section (see Fig. 7).

Remark 5. The NULI 4-point scheme in (24) can be seen as an extension of Dubuc's 4-point scheme to the non-uniform case. In fact, when all d_i^0 are equal (i.e. in the case of uniform parameterization) and $\lambda_i^0 = \frac{1}{2}$ for all i, in equations (22) and (23) we have the coefficients $c_0 = c_3 = -\frac{1}{16}$, $c_1 = c_2 = \frac{9}{16}$, that represent the uniform 4-point scheme [21].

Remark 6. If we set the parameters of two successive edges to the values $\lambda_{i-1}^0 = 1$ and $\lambda_i^0 = 0$, equations (22) and (23) are still well-defined. This special configuration, which corresponds to a triple knot in the knot partition \mathcal{T} , gives rise to a crease vertex in correspondence of the point p_i^0 (see Proposition 4).

3.3. Analysis of the NULI 4-point scheme

In this section we show that the NULI 4-point scheme inherits all the properties of the quadratic NULICS basis on which it was built-upon, namely local-support, C^1 -smoothness, quadratic precision and approximation order 3.

Proposition 1 (Support width). The basis function $\mathcal{F}_{e_i}(h)$ of the NULI 4-point scheme centered at x_i has compact support $s = [x_{i-3}, x_{i+3}]$.

Proof. The basis function $\mathcal{F}_{e_i}(h)$ is obtained as the limit function of the scheme applied to the vector e_i , whose *i*th entry is one with the remaining entries being zero.

At refinement step k=0, the basis function $\mathcal{F}_{e_i}(h)$ vanishes outside the interval $s^0=[x_{i-2},\ x_{i+2}]$. At each successive step k>0, the width of the support is extended by a factor $\frac{x_{i-2}-x_{i-3}}{2^k}$ and $\frac{x_{i+3}-x_{i+2}}{2^k}$ on its left and right hand side respectively. Thus, after N steps we will have

$$s^{N} = \left[x_{i-2} - \sum_{k=1}^{N} \frac{x_{i-2} - x_{i-3}}{2^{k}}, \ x_{i+2} + \sum_{k=1}^{N} \frac{x_{i+3} - x_{i+2}}{2^{k}} \right].$$

Therefore, $s = \lim_{N \to +\infty} s^N = [x_{i-3}, x_{i+3}].$

A plot of the basis function $\mathcal{F}_i(x)$ is shown in Figs. 8 and 9.

Proposition 2 (Polynomial precision). For any initial set of edge parameters Λ^0 , such that the edge parameters of two subsequent initial edges do not assume at the same time the values $\lambda_{i-1}^0 = 1$ and $\lambda_i^0 = 0$, the NULI 4-point scheme reproduces the set Π_2 of polynomials up to degree 2 whenever applied to any sequence of arbitrarily spaced samples. In addition, the NULI 4-point scheme reproduces the set Π_3 of polynomials up to degree 3 whenever applied to evenly-spaced samples and $\lambda_i^0 = \frac{1}{2}$, $\forall i$.



Figure 8: Basis function of the NULI 4-point scheme with uniform knots (left) and non-uniform knots (right). The edge parameters are set to $\lambda_i^0 = \frac{1}{2}, \forall i$.



Figure 9: Basis function of the NULI 4-point scheme with uniform knots, edge parameters $\lambda_{i-1}^0 = 0.1$, $\lambda_i^0 = 0.9$ (left)/ $\lambda_{i-1}^0 = 1$, $\lambda_i^0 = 0$ (right) and tagged vertex $(x_i, 1)$.

Proof. The first result follows directly by construction of the considered scheme (see Section 2.3). Notice however that this assertion does not hold in the case that the parameters of two successive edges are set to the values $\lambda_{i-1}^0 = 1$ and $\lambda_i^0 = 0$ (see Remark 6).

The second result follows from the fact that, in the uniform setting, the refinement rules (24) reduce to Dubuc's 4-point scheme (see Remark 5).

It was proved that, under certain conditions [22, 23], the exactness of a non-uniform subdivision scheme for polynomials up to degree m, is necessary and sufficient for achieving an approximation order m + 1 for any function which is smooth enough. Thus the following result holds.

Corollary 1 (Approximation order). *The NULI 4-point scheme has approximation order 3.*

To analyze the smoothness of the NULI 4-point scheme we observe that, after a few rounds of subdivision, the knot intervals assume a piecewise-uniform configuration of the kind ..., 1, 1, α , α , α , ... where $\alpha > 0$ (see Fig. 5). Analogously, in these regions, the edge parameters assume the common value $\lambda_i^k = 1/2$ (see Fig. 7). As a consequence, away from the vertex identified by the junction point of these two uniform knot sequences, the NULI 4-point scheme brings back to the uniform 4-point scheme [21], which is known to be C^1 . Thus, we only need to analyze the smoothness of the scheme in the regions surrounding the junction points.

Binary refinements defined over irregular knot sequences that are halved at each step were already analyzed in [24]. For the NULI 4-point scheme the situation is slightly different, since, in the neighborhood of the junction points, we need to take into account both the local knot intervals d_i -s and the edge parameters λ_i^k -s. The following analysis relies on the generalizations of the results in [24]. Notice also that the vertex corresponding to the junction point might be tagged or not, as discussed in Section 3.2. To the purpose of our analysis, it is sufficient to consider the situation of a tagged vertex, as the local subdivision matrix in the case of a non-tagged vertex is just a particular case of the latter with $\lambda_i^k = \frac{1}{2}$.

Proposition 3 (Smoothness order). The NULI 4-point scheme generates C^1 -continuous limit curves for any choice of initial knots $X = \{x_i\}_{i \in \mathbb{Z}}$ and edge parameters $\Lambda = \{\lambda_i^0\}_{i \in \mathbb{Z}}$, such that the edge parameters of two subsequent initial edges do not assume at the same time the values $\lambda_{i-1}^0 = 1$ and $\lambda_i^0 = 0$.

Proof. Without loss of generality, we will assume the junction point of the two regular knot sequences obtained after k > 2 subdivision steps to be $x_i = 0$. From the above discussion, the NULI 4-point scheme is C^1 -continuous everywhere except at the point $x_i = 0$. Moreover, in the neighborhood of the junction point $x_i = 0$, the local subdivision matrix of the NULI 4-point scheme has the structure

$$M = \begin{bmatrix} -\frac{1}{16} & \frac{9}{16} & \frac{9}{16} & -\frac{1}{16} & 0 & 0 & 0\\ 0 & 0 & 1 & 0 & 0 & 0 & 0 & 0\\ 0 & c_0(1, 1, \alpha, \lambda_{i-1}^k) & c_1(1, 1, \alpha, \lambda_{i-1}^k) & c_2(1, 1, \alpha, \lambda_{i-1}^k) & c_3(1, 1, \alpha, \lambda_{i-1}^k) & 0 & 0\\ 0 & 0 & 0 & 1 & 0 & 0 & 0\\ 0 & 0 & c_0(1, \alpha, \alpha, \lambda_i^k) & c_1(1, \alpha, \alpha, \lambda_i^k) & c_2(1, \alpha, \alpha, \lambda_i^k) & c_3(1, \alpha, \alpha, \lambda_i^k) & 0\\ 0 & 0 & 0 & 0 & 1 & 0 & 0\\ 0 & 0 & 0 & -\frac{1}{16} & \frac{9}{16} & \frac{9}{16} & -\frac{1}{16} \end{bmatrix}$$

$$(25)$$

where the coefficients $c_h(1,1,\alpha,\lambda_{i-1}^k)$, h=0,...,3, are computed by formulas (22) or (23), depending on the value of λ_{i-1}^k and $c_h(1,\alpha,\alpha,\lambda_i^k)$, h=0,...,3 are computed analogously according to the value of λ_i^k . Using the symbolic computation program Mathematica, it can be easily verified that, for all possible edge parameters configurations - except for the case $\lambda_{i-1}^0=1$ and $\lambda_i^0=0$ - the eigenvalues of M satisfy the necessary C^1 conditions

$$\ell_0 = 1, \quad \ell_1 = \frac{1}{2}, \quad |\ell_i| < \frac{1}{2}, \quad \forall i \ge 2.$$
 (26)

Notice that, due to the parameters updating strategy proposed in Section 3.2 the scheme is stationary, namely the same refinement matrix M is applied at each iteration around the point x_i . As a consequence, for each eigenvalue ℓ_i of M with eigenvector v_i , the basis function \mathcal{F}_{v_i} of the scheme satisfies

$$\ell_i \mathcal{F}_{\nu_i}(h) = \mathcal{F}_{\nu_i}(\frac{h}{2}). \tag{27}$$

Now, repeating the procedure in [24], it can be verified that, if the scheme satisfies relation (27) and the two leading eigenvectors reproduce 1 and t - which is true by construction of the NULI 4-point scheme - the conditions (26) are also sufficient to guarantee C^k -smoothness of the scheme.

Proposition 4. For any choice of initial knots $X = \{x_i\}_{i \in \mathbb{Z}}$, if the edge parameters of two subsequent edges are set to the values $\lambda_{i-1}^0 = 1$ and $\lambda_i^0 = 0$, the limit curve of the NULI 4-point scheme is C^0 -continuous at the point p_i^0 .

Proof. The local subdivision matrix M in (25), corresponding to the configuration $\lambda_{i-1}^0 = 1$, $\lambda_i^0 = 0$, generates the eigenvalues $\ell_0 = 1$, $\ell_1 = \ell_2 = \frac{1}{2}$, $|\ell_i| < \frac{1}{2} \ \forall i \geq 3$. In this case the eigenvalues ℓ_1 and ℓ_2 have two linearly independent eigenvectors, causing the scheme to be C^0 at the junction point $x_i = 0$ (Fig. 9 right).

Remark 7. Notice that the order-3 NULICS basis is C^0 -continuous in presence of a double knot, while it does not allow for triple knots. Conversely, our analysis shows that the limit curves of the NULI 4-point scheme are C^0 -continuous in the case of a triple knot configuration (see Remark 6 and Proposition 4) and C^1 -continuous otherwise.

4. The order-4 NULICS basis and the NULI 6-point scheme

Exploiting formula (6), the NULICS basis $v_{4,3,i}(x)$ centered at x_i and satisfying the interpolatory condition (1), is defined by

$$v_{4,3,i}(x) = \sum_{i=-6}^{2} a_{i,j} N_{4,2i+j}(x)$$
 (28)

where the coefficients $a_{i,j}$ have the expressions

$$\begin{aligned} a_{i,-6} &= & -\frac{d_{i,-3}d_{i,-2}(-1+\lambda_{i,-2})^2(d_{i,-3}+d_{i,-2}\lambda_{i,-1})^2}{3d_{i,-1}(d_{i,-2}+d_{i,-1})(d_{i,-3}+d_{i,-2}+d_{i,-1})(d_{i,-2}-2+\lambda_{i,-2})\lambda_{i,-1}+d_{i,-3}(-1+\lambda_{i,-2})(1+\lambda_{i,-1}))} \\ a_{i,-5} &= & -\frac{d_{i,-2}^2(d_{i,-3}+d_{i,-2}\lambda_{i,-1}+d_{i,-3})(d_{i,-3}+d_{i,-2}\lambda_{i,-1}+d_{i,-3})}{3d_{i,-1}(d_{i,-2}+d_{i,-1})(d_{i,-3}+d_{i,-2}+d_{i,-1})(d_{i,-2}+d_{i,-1})^2(d_{i,-4}+d_{i,-1}+d_{i,-3})} \\ a_{i,-4} &= & \frac{d_{i,-2}^2(d_{i,-1}^2(d_{i,+2}+d_{i,-1})(d_{i,-3}+d_{i,-2}+d_{i,-1})\lambda_{i,-1}^2\lambda_{i,-1}^2+d_{i,-2}^2(-1+\lambda_{i,-1})^2(d_{i,-4}+d_{i,-1}+d_{i,-4})}{(3d_{i,-1}(d_{i,-2}+d_{i,-1})(d_{i,-3}+d_{i,-2}+d_{i,-1})\lambda_{i,-1}^2(-2+\lambda_{i,-1})\lambda_{i,-1}^2+d_{i,-2}^2(-1+\lambda_{i,-1})(1+\lambda_{i,1}))} \\ &+ \frac{d_{i,-2}^2(d_{i,-1}^2(-1+\lambda_{i,-1})^2+d_{i,-2}+d_{i,-1})(d_{i,-1}^2+2+\lambda_{i,-1})\lambda_{i,+1}^2+d_{i,-2}^2(-1+\lambda_{i,-1})(1+\lambda_{i,1})}{(3d_{i,-1}(d_{i,-2}+d_{i,-1})(d_{i,-3}+d_{i,-2}+d_{i,-1})(d_{i,-1}^2(-2+\lambda_{i,-1})\lambda_{i,+1}+d_{i,-2}^2(-1+\lambda_{i,-1})(1+\lambda_{i,1}))} \\ &+ \frac{d_{i,-2}^2d_{i,-1}(-1+\lambda_{i,-1})\lambda_{i,-1}(-1+\lambda_{i,-1})(1+2\lambda_{i,-1})}{(3d_{i,-1}(d_{i,-2}+d_{i,-1})(d_{i,-3}+d_{i,-2}+d_{i,-1})(d_{i,-1}^2(-2+\lambda_{i,-1})\lambda_{i,+1}+d_{i,-2}^2(-1+\lambda_{i,-1})(1+\lambda_{i,1}))} \\ &+ \frac{d_{i,-2}^2d_{i,-1}(4(-1+\lambda_{i,-1})d_{i,-3}+d_{i,-2}+d_{i,-1})(d_{i,-1}^2(-2+\lambda_{i,-1})\lambda_{i,+1}+d_{i,-2}^2(-1+\lambda_{i,-1})(1+\lambda_{i,1}))}{(3d_{i,-1}(d_{i,-2}+d_{i,-1})(d_{i,-3}+d_{i,-2}+d_{i,-1})(d_{i,-1}^2(-2+\lambda_{i,-1})\lambda_{i,+1}+d_{i,-2}^2(-1+\lambda_{i,-1})(1+\lambda_{i,1}))} \\ &+ \frac{d_{i,-1}^2d_{i,-1}^2(d_{i,-1}+d_{i,-1}^2)(d_{i,-2}+d_{i,-1})}{3d_{i,-1}^2(d_{i,-2}+d_{i,-1}^2)(d_{i,-2}+d_{i,-1}^2)} \\ &+ \frac{d_{i,-1}^2d_{i,-1}^2(d_{i,-1}+d_{i,-1}^2)(d_{i,-2}+d_{i,-1}}}{3d_{i,-1}^2(d_{i,-2}+d_{i,-1}^2)(d_{i,-2}+d_{i,-1}^2)(d_{i,-2}^2+d_{i,-1}^2)} \\ &+ \frac{d_{i,-1}^2d_{i,-1}^2(d_{i,-1}+d_{i,-1}^2)(d_{i,-2}^2+d_{i,-1}^2)}{3d_{i,-1}^2(d_{i,-2}+d_{i,-1}^2)(d_{i,-2}^2+d_{i,-1}^2)(d_{i,-2}^2+d_{i,-1}^2)(d_{i,-2}^2+d_{i,-1}^2)(d_{i,-2}^2+d_{i,-1}^2)(d_{i,-2}^2+d_{i,-1}^2)(d_{i,-2}^2+d_{i,-1}^2)(d_{i,-2}^2+d_{i,-1}^2)(d_{i,-2}^2+d_{i,-1}^2)(d_{i,-2}^2+d_{i,-1}^2)(d_{i,-2}^2+d_{i,-1}^2)(d_{i,-2}^$$

We remark that the coefficients $a_{i,j}$, j=-1,...,2 can be obtained from $a_{i,j}$, j=-3,...,-6 by applying the transformation

$$d_{i+j} \to d_{i-j-1}, \quad j = -3, ..., 2, \quad \lambda_{i+j} \to 1 - \lambda_{i-j+1}, \quad j = -2, ..., 3.$$
 (29)

Remark 8. In the case of uniform parameterization and mid-point additional knots (i.e. $\lambda_i = \frac{1}{2}$, $\forall i$), the order-4 NULICS basis $v_{4,3,i}(x)$ with the extended knot partition (12) becomes the C^2 LICS basis [18, 25]. Also, the uniform order-4 NULICS basis $v_{2,2,i}(x)$ coincides with the C^2 B2-spline proposed by Chu [26].

Observe that, from relation (2), $supp \, v_{4,3,i}(x) \subseteq [x_{i-3}, x_{i+3}]$ and consequently the coefficients $a_{i,j}$ of the order-4 NULICS basis $v_{4,3,i}(x)$ enclose the six parameters d_j , j=i-3,...,i+2. In this way, the coefficients c_h , h=0,...,5, defining the NULI 6-point insertion rule, depend on the parameters d_{i-2}^k , d_{i-1}^k , d_i^k , d_{i+1}^k , d_{i+2}^k and on the edge parameters d_{i-1}^k , d_i^k , d_{i+1}^k , d_{i+1}^k , d_{i+2}^k and on the edge parameters d_{i-1}^k , d_i^k , d_{i+1}^k , d_{i+1}^k , d_{i+2}^k and on the edge parameters d_{i-1}^k , d_{i+1}^k , d_{i+1}^k , d_{i+1}^k , d_{i+2}^k and on the edge parameters d_{i-1}^k , d_{i+1}^k , d_{i+1}^k , d_{i+1}^k , d_{i+1}^k , d_{i+1}^k , d_{i+1}^k , and on the edge parameters d_{i-1}^k , d_{i+1}^k , d_{i+1}^k , d_{i+1}^k , d_{i+1}^k , d_{i+1}^k , and on the edge parameters d_{i-1}^k , d_{i+1}^k , d_{i+1}^k , d_{i+1}^k , d_{i+1}^k , d_{i+1}^k , and on the edge parameters d_{i-1}^k , d_{i+1}^k , d_{i+1}^k , d_{i+1}^k , d_{i+1}^k , d_{i+1}^k , d_{i+1}^k , and on the edge parameters d_{i-1}^k , d_{i+1}^k , d_{i+

Moreover, following the same method proposed in Proposition 3, it can be proved that the NULI 6-point scheme generates C^2 limit curves. In particular, the subdivision scheme corresponding to the NULI 6-point, generates C^2 limit curves in any uniform region. In addition, in the neighborhood of the junction point between two non-uniform regions, the local subdivision matrix associated to the scheme has eigenvalues $\ell_0 = 1$, $\ell_1 = \frac{1}{2}$, $\ell_2 = \frac{1}{4}$, $|\ell_i| < \frac{1}{4} \forall i \geq 3$.

The main advantage of the NULI 6-point scheme over its 4-point counterpart is given by higher smoothness as well as higher degree of polynomial precision. However, it is worsened by wider support and by the fact that evaluating its coefficients requires more computational effort. These disadvantages limit its importance in applications and prevent any possibility of extension to the surface case.

5. Application examples and comparisons

In this section we show some application examples to demonstrate that the NULI 4-point scheme represents the optimal trade-off between computational efficiency and shape quality. To this aim we will first compare the NULI 4-point scheme with the corresponding order-3 NULICS interpolant and successively with the NULI 6-point scheme and the non-linear subdivision schemes by Dyn et al. [15] and Daubechies et al. [14].

For interpretation of the references to color in the figures, the reader is referred to the web-version of this paper. We also let the reader notice that the different quality of the curves in the following examples appears more evident by enlarging the pdf format of this manuscript.

Figures 10 and 11 illustrate the results we got by applying the NULI 4-point scheme to highly non-uniformly spaced initial data.

As discussed in Section 2.3 (see Remark 2), if compared with the corresponding order-3 NULICS interpolant, the limit curve of the NULI 4-point scheme turns out to be tighter to the initial data polygon (in the sense of Remark 2). Although there are many proposals of stationary and non-stationary subdivision schemes whose refinement equations include shape parameters [27, 28, 29, 30, 31, 32, 33], the authors are not aware of any existing scheme whose parameters set has a behavior comparable to the NULI 4-point scheme. In fact, so far parameters have been introduced either to control the tension of the limit curve [28, 29, 33], to increase its smoothness [31, 32] or to reproduce salient curves [27, 29, 30, 33]. Differently, the edge parameters of the NULI 4-point scheme are used to simulate the behavior of double and triple knots. Thus no comparison with other subdivision schemes including parameters will be presented in the case of λ_i^0 s different from $\frac{1}{2}$.

Figures 12 and 13 show some of the shape effects that can be achieved by playing with different values of the edge parameters λ_i^0 . Differently than the corresponding order-3 NULICS interpolant, the NULI 4-point scheme is capable of generating crease vertices (Fig. 12). Figure 13 compares the behavior of the NULI 4-point limit curves, with the parameters updating strategy discussed in Section 3.2, with the order-3 NULICS interpolant, when starting from the same initial edge parameters.

Figures 14 and 15 (left) illustrate limit curves obtained through the NULI 6-point scheme and the corresponding order-4 NULICS interpolant.

Finally, Figures 15 (right) and 16 present a comparison of the NULI 4-point interpolant with the limit curves obtained through the NULI 6-point scheme and the non-linear 4-point schemes by Dyn et al. [15] and Daubechies et al. [14]. All these numerical examples indicate that when $\lambda_i^0 = \frac{1}{2}$, the NULI 4-point scheme generates similar curves with respect to the ones obtained through such schemes.

6. Conclusions and future work

We have presented a family of non-uniform interpolating subdivision schemes originated from order-n locally supported cardinal splines with arbitrary knots. The resulting refinement algorithms are linear and, besides exploiting

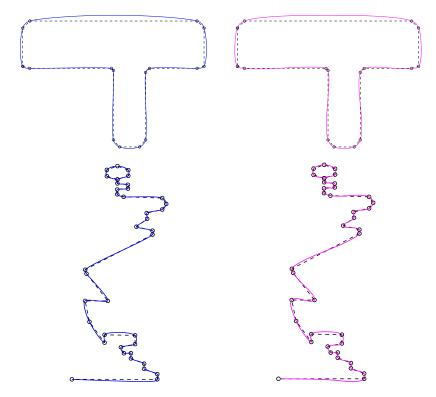


Figure 10: The NULI 4-point limit curve (left/blue) and the NULICS quadratic interpolant (right/magenta).

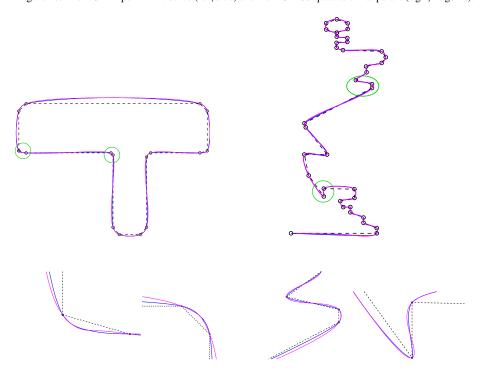


Figure 11: First row: comparison of the interpolation curves in Fig. 10. Second row: enlargement of two details in the above interpolation curves. The NULI 4-point limit curve is in color blue, while the NULICS quadratic interpolant in magenta.

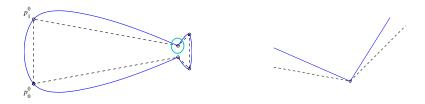


Figure 12: The NULI 4-point limit curve obtained with edge parameters $\lambda_1^0 = 1$, $\lambda_2^0 = 0$, $\lambda_4^0 = 1$, $\lambda_5^0 = 0$ and tagged vertices p_2^0 , p_5^0 (left) and enlargement of one detail (right).

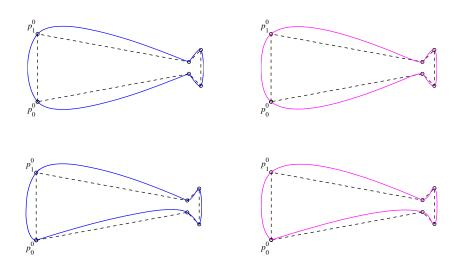


Figure 13: The NULI 4-point limit curve (left/blue) and the NULICS quadratic interpolant (right/magenta). Top row: tagged vertices p_2^0 , p_5^0 and edge parameters $\lambda_1^0 = 0.9$, $\lambda_2^0 = 0.1$, $\lambda_4^0 = 0.9$, $\lambda_5^0 = 0.1$; bottom row: tagged vertices p_2^0 , p_0^0 and edge parameters $\lambda_1^0 = 1$, $\lambda_5^0 = 1$.

the advantages of a centripetal parameterization to interpolate non-uniformly spaced data, they include a set of edge parameters that allow a great flexibility of shape.

Among all schemes that can be derived in this way, we have addressed in detail the construction of the NULI 4 and 6-point schemes.

Our analysis emphasizes that, to the purpose of applications, the NULI 4-point scheme turns out to be the optimal member of this family of schemes. In fact, if compared with the non-linear 4-point schemes by Dyn et al. [15] or Daubechies et al. [14] and its NULI 6-point counterpart, it has the twofold advantage of being linear and computationally cheap because the parameterization is not recomputed at each step and the coefficients of the refinement equations are described by simple formulas. With respect to the aforementioned schemes, the NULI 4-point scheme generates limit curves with similar shapes whenever $\lambda_i^0 = \frac{1}{2}$, $\forall i$. In addition, for different values of $\lambda_i^0 \in [0, 1]$, the NULI 4-point scheme allows us to achieve special shape features like point tension effects or C^0 vertices.

For all its desirable properties, the NULI 4-point refinement algorithm constitutes a key ingredient towards the definition of non-uniform, local, interpolatory subdivision surfaces over meshes of arbitrary topology.

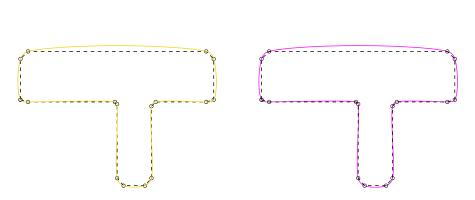


Figure 14: The NULI 6-point limit curve (left/yellow) and the NULICS cubic interpolant (right/magenta).

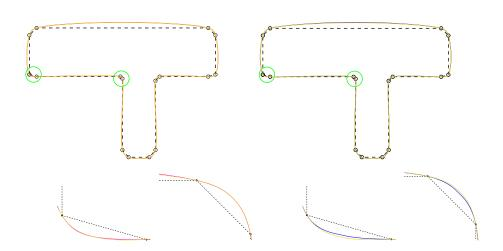


Figure 15: First row: comparison of the NULI 6-point limit curve with the cubic NULICS interpolant (left) and with the NULI 4-point limit curve (right). Second row: enlargement of two details in the above interpolation curves. The NULI 4 and 6-point limit curves are respectively in colors blue and yellow. The cubic NULICS interpolant is in color magenta.

7. Acknowledgements

This research was supported by the University of Bologna and the University of Milano-Bicocca, Italy.

References

- [1] G.M. Chaikin, An algorithm for high speed curve generation, Comput. Graphics Image Process. 3 (1974) 346-349.
- [2] T.W. Sederberg, J. Zheng, D. Sewell, M. Sabin, Non-uniform recursive subdivision surfaces, Proceedings of the 25th annual conference on Computer Graphics and Interactive Techniques, 1998, pp. 387-394.
- [3] T.J. Cashman, N.A. Dodgson, M.A. Sabin, A symmetric, non-uniform, refine and smooth subdivision algorithm for general degree B-splines, Comput. Aided Geom. Design 26(1) (2009) 94-104.
- [4] S. Schaefer, R. Goldman, Non-uniform subdivision for B-splines of arbitrary degree, Comput. Aided Geom. Design 26(1) (2009) 75-81.
- [5] T. Lyche, J.-L. Merrien, C^1 interpolatory subdivision with shape constraints for curves, SIAM J. Numer. Anal. 44 (2006) 1095-1121.
- [6] J.-L. Merrien, P. Sablonnière, Monotone and convex C¹ Hermite interpolants generated by a subdivision algorithm, Constr. Approx. 19 (2003) 279-298.

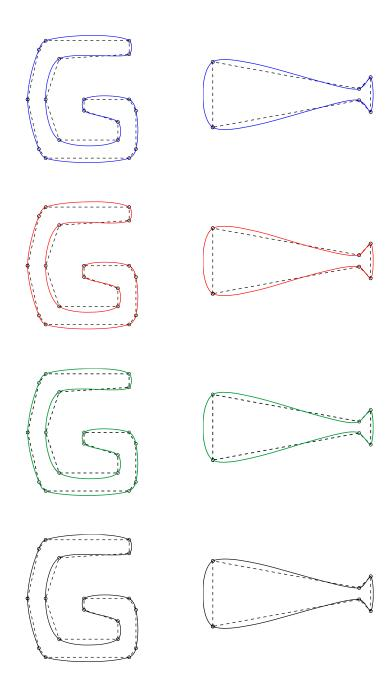


Figure 16: Limit curves obtained through the NULI 4-point (first row/blue), the non-linear 4-point scheme by Dyn et al. [15] (second row/red), the non-uniform 4-point by Daubechies et al. with centripetal parameterization [14] (third row/green) and the non-linear NULI 4-point scheme with iterated centripetal parameterizations (fourth row/black).

- [7] F. Kuijt, R. van Damme, Shape preserving interpolatory subdivision schemes for non uniform data, J. Approx. Theory 114(1) (2002) 1-32.
- [8] M. Marinov, N. Dyn, D. Levin, Geometrically controlled 4-point interpolatory schemes, in: N.A. Dodgson, M.S. Floater and M.A. Sabin (Eds.), Advances in Multiresolution for Geometric Modelling, Springer-Verlag, 2005, pp. 301-315.
- [9] C. Conti, R. Morandi, Piecewise C^1 -shape-preserving Hermite interpolation, Computing 56(4) (1996) 323-341.
- [10] C. Manni, On shape preserving C^2 Hermite interpolation, Bit Numerical Mathematics 41(1) (2001) 127-148.
- [11] M. Floater, On the deviation of a parametric cubic spline interpolant from its data polygon, Comput. Aided Geom. Design 25 (2008) 148-156.

- [12] E.B. Kuznetsov, A.Yu. Yakimovich, The best parameterization for parametric interpolation, J. Comput. Appl. Math. 191(2) (2006) 239-245.
- [13] E.T.Y. Lee, Choosing nodes in parametric curve interpolation, Computer-Aided Design 21(6) (1989) 363-370.
- [14] I. Daubechies, I. Guskov, W. Sweldens, Regularity of irregular subdivision, Constr. Approx. 15(3) (1999) 381-426.
- [15] N. Dyn, M. Floater, K. Hormann, Four-point curve subdivision based on iterated chordal and centripetal parameterizations, Comput. Aided Geom. Design 26(3) (2009) 279-286.
- [16] C.K. Chui, J.M. De Villiers, Applications of optimally local interpolation to interpolatory approximants and compactly supported wavelets, Math. Comp. 65(213) (1996) 99-114.
- [17] W. Dahmen, T.N.T. Goodman, C.A. Micchelli, Compactly supported fundamental functions for spline interpolation, Numer. Math. 52 (1988) 639-664.
- [18] C.K. Chui, Vertex splines and their applications to interpolation of discrete data, in: W. Dahmen, M. Gasca and C.A. Micchelli (Eds.), Computation of Curves and Surfaces, 1990, pp. 137-181.
- [19] N. Dyn, J.A. Gregory, D. Levin, Piecewise uniform subdivision schemes, in: M. Dæhlen, T. Lyche, and L.L. Schumaker (Eds.), Mathematical Methods for Curves and Surfaces, Vanderbilt University Press, Nashville (TN), 1995, pp.111-120.
- [20] A. Levin, Combined subdivision schemes, PhD thesis, Tel-Aviv university, 2000.
- [21] S. Dubuc, Interpolation through an iterative scheme, J. Math. Anal. Appl., 114(1) (1986) 185-204.
- [22] A. Levin, Polynomial generation and quasi-interpolation in stationary non-uniform subdivision, Comput. Aided Geom. Design 20(1) (2003) 41-60.
- [23] A. Levin, The importance of polynomial reproduction in piecewise uniform subdivision, in: R. Martin, H. Bez and M.A. Sabin (Eds.), Mathematics of Surfaces XI, Proceedings of 11th IMA international Conference, Springer, 2005, pp. 272-307.
- [24] J. Warren, Binary subdivision schemes for functions over irregular knot sequences, in: M. Dæhlen, T. Lyche, L.L. Schumaker (Eds.), Mathematical Methods in CAGD III, Vanderbilt University Press, Nashville (TN), 1995, pp. 543-562.
- [25] J.J. Chen, A.K. Chan, C.K. Chui, A local interpolatory cardinal spline method for the determination of eigenstates in quantum-well structures with arbitrary potential profiles, IEEE J. Quantum Electronics 30(2) (1994) 269-274.
- [26] K.-C. Chu, B3-splines for interactive curve and surface fitting, Comput. Graphics 14(2) (1990) 281-288.
- [27] C. Beccari, G. Casciola, L. Romani, A non-stationary uniform tension controlled interpolating 4-point scheme reproducing conics, Comput. Aided Geom. Design 24(1) (2007) 1-9.
- [28] C. Beccari, G. Casciola, L. Romani, An interpolating 4-point ternary non-stationary subdivision scheme with tension control, Comput. Aided Geom. Design 24(4) (2007) 210-219.
- [29] C. Beccari, G. Casciola, L. Romani, Shape controlled interpolatory ternary subdivision, Appl. Math. Comput., in press (2009), doi:10.1016/j.amc.2009.06.014.
- [30] S. Daniel, P. Shunmugaraj, An approximating non-stationary subdivision scheme, Comput. Aided Geom. Design, in press (2009).
- [31] N. Dyn, D. Levin, C.A. Micchelli, Using parameters to increase smoothness of curves and surfaces generated by subdivision, Comput. Aided Geom. Design 7 (1990) 129-140.
- [32] M.F. Hassan, I.P. Ivrissimitzis, N.A. Dodgson, M.A. Sabin, An interpolating 4-point C^2 ternary stationary subdivision scheme, Comput. Aided Geom. Design 19(1) (2002) 1-18.
- [33] L. Romani, From approximating subdivision schemes for exponential splines to high-performance interpolating algorithms, J. Comput. Appl. Math. 224(1) (2009) 383-396.